Echoes

Mexico Church of the Brethren

Mailing Address: P.O. Box 296 Mexico In 46958 Physical Address: 4460 N Mexico Rd Mexico In 46958 Church Phone & Fax: 765-985-2484 Church Email: ministry@mexicocob.org

Church Website: www.mexicocob.org

Pastor Matty's phone: 765-985-2682

Pastor Matty's email: pastor@mexicocob.org

Pastor Office Hours

Mon: 9:00 am- 12:00 pm

Tues: 12– 3:00 pm

Or by appointment





9:30 ann- Worship Service 10:45 ann—Sunday School

2 0



Monday: 8:00 am- 12:00 pm

DECEMBER

Friday: 8:00 am- 12:00pm

Closed Tuesday-Thursday







The Messages are on the webpage at www.mexicocob.org. However, we will make you a dvd upon request. See Dave Collins or Lorie Bowman.

Sunday Services: December

Worship Leader

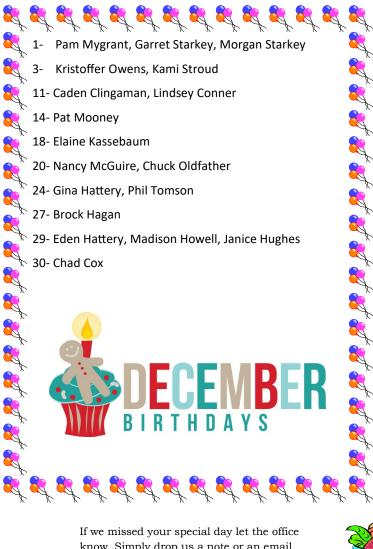
3– Rebecca Milburn	10– Glenn Conner
17– Gary Baker	24– Keith Zimmer

21_ Inv Hofnor



II ZIIIIIIEI 51- Jay	lielliel
<u>Greeters</u>	<u>Children's Story</u>
3– Steve & Lorie Bowman	3 Dare 2 Share
10– Dave & Twila Collins	10-
17– Dave & Renee Dawalt	17- Lorie Bowman
24– Milburn Family	24– Andrea Starkey
31- Rodney & Pam Mygran	t 31-

Thank you for serving our church family in this way



know. Simply drop us a note or an email.





Prayer Concerns:

Pray for peace within the church, help for each one of us to show the love of Christ.

Let us pray

Please pray for our Ministry Team and the Board as these members are working diligently for the Lord's will at our church.



Ministry Team:

Board Members:

Janet Baker (Adriene Clingaman), Ellen Fisher, Gina Hattery, Glenn Conner, Steve Hostetler & Pastor Matty Myers Brook Milburn, Dave Collins, Lorie Bowman, Dave Dawalt, Audrey Davis, Katelyn Hattery, & Pastor Matty Myers

Please remember these groups and individuals in your daily prayers.

Helping Hands!

Helping Hands is in need of specific items from our church! In helping them we help our church family and neighbors. Our church is asked to collect items on the **3rd Sunday of each month!** Here is the list of items they request from us!

Canned Fruit, Cereal, Flour, Sugar, Toothpaste, Tooth brushes, Sanitary Napkins

Please remember this important ministry! Thank you!

Busy, busy, too busy to pray, Busy with duties and cares of the day; Busy from morning way into the night. Too busy to pray or even live right, Busy in duties to make money fast, Busy in planning for life to the last; Busy in seeking the world's pleasure too, Busy, yet idle, if only they knew. Busy with pleasure, too busy to see How others are living, or a comfort to be; Too buys in self to see others care Too busy to scatter love's sunshine there. Ah, busy the lives that are running a race, Too busy to slacken their maddening pace; Busy with pleasure, but no time for God; But they will stop long enough to be Placed 'neath the sod Shared by Gervase Mygrant







Items needed by Open Arms

Baby diapers and wipes, Onesies 6 mo.-18 mo. Socks, Kid's underwear and undershirts, socks, kid's Vitamins kid's allergy and cold medicine

Women's socks, undergarments. allergy and cold medicines

<u>Kitchen Supplies-</u>Bread, butter, cake mixes, icing, canned fruit, canned veggies, spices (lemon pepper, salt, garlic powder, pepper, baking powder), Kitchen towels, kitchen utensils (tongs, spatulas), large frying pans.

<u>Cleaning Supplies</u>-toilet bowl cleaner, Comet, window cleaner, Lysol, Laundry soap.



South Broadway – Cole Building

If you get the Peru Tribune, this building is in the lime light at present time.

It is in disrepair, roof is leaking, windows are broken out, and pieces of everything are falling on the sidewalk below.

Everyone is trying to save it. The city has granted as much as \$200,000 to roof it, fix windows, and try to salvage further damage to the exterior. Where it goes from here is to be seen. It would definitely prevent a big hole to downtown if it were not torn down.

Julius Falk Men's Clothing occupied 2/3 of the 1st floor from 1887 – 1930, 43 years.

Morris \$0.05 - \$1.00 store took over from 1939 – 1956, 17 years.

G.C. Murphy Co \$0.05 - \$1.00 store from 1957 – 1977, 20 years.

From 1977, 1/3 of the building corner had various businesses, one being Guy's in Wolfe's Clothing from 1988 – 1991, Greek's Pizza, Valentino's Pizza, and Sub Shop.

The middle 1/3 was occupied by Sonshine Christian Books from 1978 – 2000.

Now that is just the street level, the second floor had too many lawyer offices to cover them all, but it was next door to the court house which made it handy for lawyers to walk back and forth.



Julius Falk Clothiers Early 1900's

Men walking down Broadway in a parade. Identified as a 1906 homecoming parade



The third floor is somewhat of a mystery, not sure what went on up there.

The building was probably built by the Cole's. It dates back far enough that the streets were not paved when it was first built. Can you imagine the layer of mud on floors during that time period?

The building was there during the razing of the second court house and the 6 year lull before they built the one that stands today.

From 2000 on it has a hodge-podge of businesses, ending with Dr. Stronger buying it in 2009.

As of 2017, the city owns the building, buying it from Dr. Stronger.

So now the real work begins-----

Historian, Glenn Conner Historian, Glenn Conner






Photo of a parade on Broadway looking north east towards the old courthouse. Sometime before 1897.



Our community children spend approximately 45 hours per week with our area teachers and other employees at the North Miami School System. For that reason we are happy to announce a new section to our Newsletter.

Every month throughout the school year you will see one teacher/faculty from the elementary and one from the high school listed per week. Each day that week please lift the designated employee in prayer. Praying for the adults who influence our children will enable us to indirectly pray for the unnamed students as well.

During the weeks we also encourage you to pray for the school system as a whole.

Week Of	Elementary	High School
December 3	Kamela Duff—grade 3	Joe Grant-PE/HS Social Studies
December 10	Morgan Cox—grade 3	Cliff Hawkins– PE/HS Dean of Students
December 17	Megan Hoover– grade 3	Ed Contreras- Athletic Director
December 24	Britney Grant– grade 4	Danielle Eccles– Alternative Room/ Credit Recovery
December 31	Karyn Gundrum– grade 4	Anne Hunter– Library





DISTRICT PRAYER CALENDAR FOR DECEMBER

Dec. 3 - Please pray with us for Wabash COB and Pacific Northwest District. Dec. 10 - Please pray with us for West Eel River COB and Pacific Southwest District. Dec. 17 - Please pray with us for White Branch COB and for Middle Pennsylvania District. Dec. 24 - Please pray with us for the ministry of On Earth Peace and its staff and board. Dec. 31 - Please pray that we all will be faithful disciples of Jesus in 2018 and beyond.



Please join us by helping off set some of the medical expenses while Jim Fouts bravely battles Leukemia.



**Ticket Raffles During the

TENDERLOIN

BENEFIT

DINNER

DECEMBER 9

4-7p.m.

the Brethren

Purchase a "Team Fouts" T-Shirt at the dinner \$10!

salonians 5:2

Dinner!** Occoa-Cola of Kokomo, Wendy's, Frito-Lay, Aunt Millies, McClure's Orchard

Community Cares Project is in need of Christmas gifts for 190 Children whose parents are in Miami County Jail. If you are interested in helping out please call Ann at 765-469-2289. The presents need to be turned in before December 18th.

Women's Fellowship Christmas Luncheon at The Civic Center on December 6, 2017 at 11:30 am. Please see the sign-up sheet. We need to know how many are going by November 30th for reservations. Cost per lady will be approximately \$10.00. All ladies are encouraged to attend.

KIDZ ZONE



Share the good news of Jesus' birth with this creative Christmas card.

What you need:


- Construction paper (two pieces, including one white)
- Pencil
- Scissors
- Pens





What you do:

- 1. Neatly fold the white paper in half, short side to short side.
- 2. Draw two parallel lines (at least 2 inches apart) from the fold to about halfway to the edge. Cut along the lines.
- 3. Fold the cut section back and forth so it pops up.
- 4. Push the section up so it pops up inside the folded paper. Draw a nativity scene on the pop-up box.
- 5. Fold the colored paper in half, short side to short side. Place the white paper inside it and glue the white paper down, being careful not to glue the pop-up box.
- 6. Write a Christmas message and give or send the card to someone.





3 Molly Robison 10 Kaden Rody 10 Kaden Rody 24 Meggan Starkey 24 Meggan Starkey 24 Meggan Starkey 31 Calip Deaton
Vlolly Robison Kaden Rody
18 Butch Shafer
Calip Deaton

DECEMBER 2017

0